

ονο ζοκκι

# **Diesel Engine Tachometer GE-2500**

The GE-2500 diesel engine tachometer uses rotation speed of an alternator to measure engine rotation speed. With FFT calculation, this new tachometer achieves reliable and stable measurement for both diesel and gasoline engines.

Because the vehicles with multiple injection by common rail system have increased, measuring engine rotation is becoming more difficult in recent years. With the conventional method, which uses engine vibration or pulsation of injection pipes, some engines cannot be measured depending on engine type or number of cylinders. By making use of an alternator, the GE-2500 can detect rotation speed of engines regardless of engine types and cylinder numbers.

## **Feature**

- Rotation of both gasoline and diesel engines can be measured.
- Auto calibration function is provided. The rotation speed ratio of the alternator and engine is calibrated automatically.
- Easy setup. The sensor can be set on any place of an alternator.



# **Application**

- Measurement of engine rotation speed at safety inspection Measurement of diesel engine rotation speed in construction machine
- Measurement of engine rotation speed at pass-by noise testing (noise outside vehicle)

# **Specification**

Measurement section		
Measurement object	Diesel engine, gasoline engine with an alternator	
Calculation method	FFT calculation	
Input frequency range	1, 2, 5 kHz(Measurement mode MAIN) / 500 Hz(Calibration mode REF)	
Measurement accuracy	±2 × rotation speed resolution(r/min) ± 1 count	
Rotation speed resolution	Frequency range(Hz)÷ 12800 × 60 ÷ rotation ratio	
Display section	Fl	
Display	Fluorescent display tube	
Display update cycle	Selectable from 0.2, 0.5, 1 or 2(second)	
Display resolution	1 r/min, 1 Hz	
Measurement display range	20,000 r/min	
Input section		
Input	2-ch MAIN(for measurement) REF(for calibration)	
Input voltage range	±5 V, ±0.5 V, ±0.05 V	
Input connector	BNC	
Input coupling	AC coupling	
Constant drive power supply	2.2 to 3.2 mA(REF only)	
Analog output section [ REVO ] Output information	Outputs for rotation speed display values.	
Voltage range	0 to F.S. / 0 to 10 V(Value of F.S can be specified.)	
Conversion method	12 bit D/A conversion method	
Linearity	+0.3 %/ F.S	
Output update cycle	200 ms or less	
Load resistance	100 kΩ or more	
Output connector	BNC	
Output confidential	DITO	

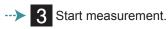
Analog output section		
[SIG]		
Output information	Output of sensor signal connected to MAIN	
<u> </u>	(can be used switching from analog output )	
Load resistance	100 kΩ or more	
Output connector	BNC	
Pulse output section		
Output information	Outputs frequency of displaying rotation speed. [100 Hz Duty1:1 at 6,000 r/min]	
Output voltage	Lo:0.5 V or less, Hi:4.5 V or more(at no load)	
Output update cycle	200 ms or less	
Load resistance	100 kΩ or more	
Output connector	BNC	
General specification		
Power supply	DC 12 to 24 V	
Power consumption	8 VA or less	
Operating temperature range	0 to +40 °C	
Operating humidity range	+20 to +80 %RH(with no condensation)	
Storage temperature range	-10 to +55 °C	
Storage humidity range	+20 to +80 %RH(with no condensation)	
Outer dimensions	Approx.144(D)×72(H)×180(D)mm(not including protruded section)	
Weight	2 kg or less	
Standard	CE marking, RoHs	
Accessories	Instruction manual x 3 kinds, rubber support pad x 4,	
	GE-0102 power cable for cigarette lighter plug(1.5 m) x 1	
■It may not measure depending	g on the engine and motor type. For more details, please contact your	

normation depending on the engine and mixture type. For more details, please contact your nearest distributor or send us an e-mail: overseas@onosokic.ci.p)
■To use the GE-2500, the alternator and engine must be running in synch with each other. The measurement error may become large when the special kind of alternator is used or the belt between an alternator and engine is loose.

# **Measurement procedure**

Attach the sensor to the alternator. --->

2 Execute the calibration to find the rotation speed ratio between the alternator and engine. --> 3 Start measurement.





# Attach the sensor (OM-1500 or OM-1200) to the alternator.

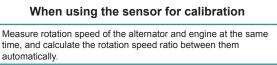
Attach the OM-1500 or OM-1200 perpendicular to the alternator's rotating shaft. Attach the sensor perpendicular Connect the sensor to 「MAIN」 in the rear panel of the GE-2500. to the alternator's rotating shaft OM-1500 (for measurement)

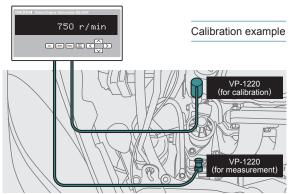


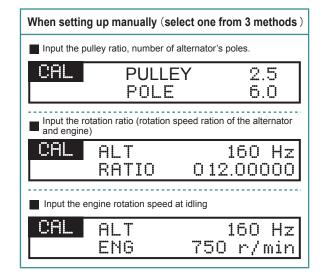
Execute the calibration to find the rotation speed ratio between the alternator and engine. Set the rotation speed ratio at the GE-2500.

Setting up using the sensor for calibration

Setting up manually (three selections)









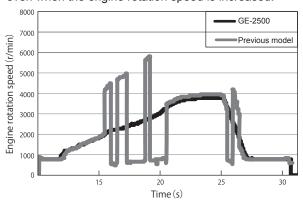
Remove the sensor for calibration and start measurement by the sensor for measurement (OM-1500 or OM-1200).

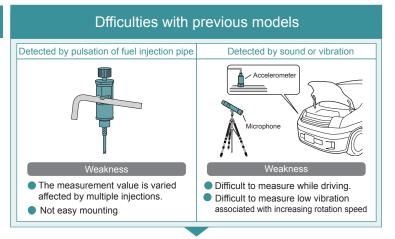
The rotation speed ratio calibrated is stored to the GE-2500 automatically. Up to 5 conditions can be saved to the main unit.

# The GE-2500 can find solutions for engine rotation measurement

#### Comparison of the GE-2500 and the previous model (6-cylinder engine)

The GE-2500 enables stable measurement in entire range even when the engine rotation speed is increased.



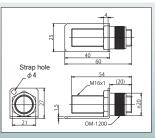


The GE-2500 can perform all these tasks

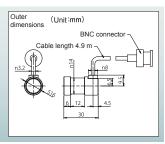
#### **Options**

#### Sensor for measurement: Sensor for detecting alternator rotation









	OM-1200	OM-1500
Detection method	Electromagnetic induction	
Cable length	sold separately	4.9 m
Operating temperature range	0 °C to+80 °C	-10 °C to+100 °C
Weight	approx. 65 g	approx. 130 g (including cable)
Outer dimensions	φ16×54 (sensor only) φ16×80 (when connecting cable)	φ16×30

#### Sensor for calibration: Sensor for detecting engine rotation (rotation ratio between the alternator and engine)













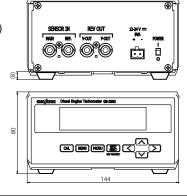


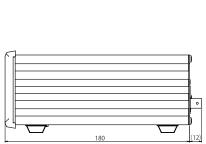


#### **Outer Dimensions**

#### **GE-2500**

Diesel engine tachometer (with rubber support pads)





(Unit:mm)

#### Product List

#### Main unit

#### GE-2500 Diesel engine tachometer

#### Sensors

#### [For measurement (alternator)]

OM-1200 Motor/engine rotation detector OM-1500 Motor/engine rotation detector (cable attached, 4.9 m)

#### [For calibration (engine)]

VP-1220 Engine vibration detector

NP series Accerelometer

MI series Microphone & preamplifier FT-0801 Cigarette lighter socket sensor

IP-292 Ignition pulse sensor IP-296 Ignition pulse sensor IP-3000A Ignition pulse sensor IP-3100 Ignition pulse sensor

### Accessory (sold separately)

#### Signal cable (connects OM-1200 and GE-2500) HS12P2--BNC

MX-005 signal cable (5 m) MX-010 signal cable (10 m)

#### Signal cable (analog and pulse output of GE-2500) BNC--BNC

MX-101 signal cable (1.5 m) MX-105 signal cable (5 m)

#### **Others**

OM-0102 Mounting fixture for OM-1200

GE-0102 Power cable for cigarette lighter socket 1.5 m (standard accessory of GE-2500)



## WORLDWIDE ONO SOKKI CO., LTD

E-mail: overseas@onosokki.co.jp

\*Outer appearance and specifications are subject to change without prior notice. URL: http://www.onosokki.co.jp/English/english.htm

#### U.S.A.

Ono Sokki Technology Inc. 2171 Executive Drive, Suite 400 Addison, IL. 60101, U.S.A. Phone: +1-630-627-9700

+1-630-627-0004 E-mail: info@onosokki.net http://www.onosokki.net

#### **THAILAND**

Ono Sokki (Thailand) Co., Ltd. 29/67 Moo 5 Tivanon Road, Pakkred, Nonthaburi 11120, Thailand

Phone: +66-2-964-3884 : +66-2-964-3887 E-mail: osth\_sales@onosokki.co.jp

#### **INDIA**

Ono Sokki India Private Ltd.

E-mail: osid@onosokki.co.in

Unit No.4B, Ground Floor, Tower-A, Spazedge,

Sector 47, Gurgaon-Sohna Expressway, Gurgaon, Haryana-122002, INDIA Phone: +91-124-421-1807 : +91-124-421-1809

#### P.R.CHINA

Ono Sokki Shanghai Technology Co., Ltd. Room 506, No.47 Zhengyi Road, Yangpu District, Shanghai, 200433, P.R.C.

Phone: +86-21-6503-2656 +86-21-6506-0327 E-mail: admin@shonosokki.com

